## **Ω** Metrohm

#### **Application Bulletin 53/4e**

### Determination of ammonium or Kjeldahl Nitrogen

#### Branch

General analytical chemistry; food, stimulants, beverages, flavours; water, wastewater, air, environmental protection; fertilizers, base materials, explosives

#### Keywords

Kjeldahl; nitrogen determination; ammonium; titration; photometric titration; potentiometric titration; coulometric determination; Optrode; Unitrode; separate double Pt-sheet electrode; branch 1; branch 2; branch 7; branch 11; 6.1115.000; 6.0259.100; 6.0309.100

#### Summary

The potentiometric titration of Kjeldahl nitrogen is one of the most widely employed analytical methods. Many of the standard procedures in the food and animal feed industry, in waste water and refuse analysis as well as in agriculture and the fertilizer industry are based on this method. Extensive test series (interlaboratory tests) have been carried out to determine and optimize the recovery rates and digestion conditions. The knowledge derived from these tests has been integrated in the corresponding standards. Normally, the samples are digested with concentrated sulfuric acid using a catalyst as admixture. The formed ammonium sulfate is distilled off as ammonia in alkaline solution, collected in an absorption solution and then titrated. The first part of this bulletin describes in detail the determination of nitrogen after distillation of the digestion solution using either potentiometric or photometric indication. The second part indicates the possibilities of the coulometric titration (without distillation).

# Method 1 – Potentiometric determination

#### Instruments

- Titrator with SET modus
- 20 mL buret
- Kjeldahl digestion and distillation apparatus

#### Electrodes

Unitrode with Pt 1000 (head U)

6.0258.600

#### Reagents

- Sulfuric acid, puriss p.a., 96%
- Sodium hydroxide, puriss p.a., NaOH
- Broic acid, puriss p.a., H<sub>3</sub>BO<sub>3</sub>
- Hydrochloric acid, c(HCl) = 0.1 mol/L
- Catalyst (Kjeldahl tablets, Hg and Se free)

#### Solutions

Titrant	c(HCl) = 0.1 mol/L If possible this solution should be bought from a supplier.
c(H <sub>3</sub> BO <sub>3</sub> ) = 0.1 mol/L	200 g boric acid is weighed into a 5 L volumetric flask and dissolved in dist. water. The solution is then filled up to the mark with dist. water.
w(NaOH) = 40 %	2 kg NaOH is slowly dissolved in approx. 5 L dist. water.

#### Sample preparation

#### Digestion

In a digestion flask an appropriate amount of sample containing no more than 25 mg N is mixed with 10 - 20 mL conc. H<sub>2</sub>SO<sub>4</sub> and two Kjeldahl tablets. The digestion flask is tilted back and forth to make sure that the sample is completely moistened with H<sub>2</sub>SO<sub>4</sub>. Then it is heated up, until a distinct reaction occurs and continued boiling slightly until the brown color and all carbon particles have disappeared.

### **Ω** Metrohm

The solution should now appear clear and greenish. Upon completion of the digestion, the mixture is allowed to cool down.

#### Distillation

The Kjeldahl flask containing the digested sample is placed into the Kjeldahl distillation apparatus and approx. 50 mL water and as much w(NaOH) = 40% as needed are added to get a blue to brownish solution. The formed ammonia is then distilled off by steam distillation and retained in the form of ammonium in a sample beaker containing 50 mL of w(H<sub>3</sub>BO<sub>3</sub>) = 2%.

#### Analysis

#### Calibration

The electrode is initially calibrated by a two point calibration with buffer pH 4 and 7.

#### Titer

100 - 150 mg TRIS is weighed into a titration beaker, dissolved in approx. 70 mL dist. water and titrated to until after the equivalence point.

#### Blank

For the blank determination, a digestion and distillation is performed the same way as described under sample preparation omitting the sample.

#### Sample

For determining the nitrogen content, the obtained solution is titrated with c(HCI) = 0.1 mol/L to a pH of 4.6.

#### Parameters

#### Calibration

Mode	CAL MEAS pH
Signal drift	2 mV/min
Min. waiting time	10 s
Max. waiting time	110 s
Titer	
Mode	MET pH
Stirring rate	5
Signal drift	50 mV/min
Min. waiting time	0 s
Max. waiting time	26 s
Volume increment	0.1 mL
Stop volume	20 mL
EP criterion	30 mV
EP recognition	greatest

#### Blank/Sample

EP1 at pH	4.6
Dynamics	3
Max. rate	5 mL/min
Min. rate	10 μL/min
Stop criterion	Drift
Stop drift	10 μL/min
Stop volume	20 mV
EP1 at pH	4.6

#### Calculation

#### Titer

 $f = \frac{m_{Std}}{V_{EP1} \times c_{HCI} \times M_{Std}}$ 

f:	Titer of the selected titrant
m <sub>Std</sub> :	Mass of standard in mg
V <sub>EP1</sub> :	Titrant consumption until the first equivalence point in mL
C <sub>HCI</sub> :	Concentration of the selected titrant in mol/L; here $c(HCI) = 0.1 \text{ mol/L}$
M <sub>Std</sub> :	Molecular weight of the standard (TRIS); 121.17 g/mol

#### Sample

 $m_N = (V_{EP1} - Blank) \times c_{HCl} \times f \times M_N$ 

$$w_{\rm N} = \frac{m_{\rm N} \times 100}{m_{\rm S}}$$

m <sub>N</sub> :	Mass of nitrogen in the sample in mg
V <sub>EP1</sub> :	Titrant consumption until the first equivalence point in mL
C <sub>HCI</sub> :	Concentration of the selected titrant in mol/L; here c(HCl) = 0.1 mol/L
f:	Titer of the selected titrant
M <sub>N</sub> :	Molecular weight of nitrogen in g/mol; 14.007 g/mol
w <sub>N</sub> :	Mass fraction of Nitrogen in %
100:	Conversion factor
m <sub>s</sub> :	Sample weight in mg



#### Example determination

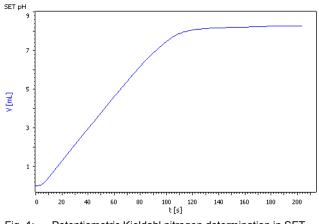


Fig. 1: Potentiometric Kjeldahl nitrogen determination in SET modus

## Method 2 – Photometric determination

#### Instruments

- Titrator with MET and/or DET modus
- 20 mL buret
- Kjeldahl digestion and distillation apparatus

#### Electrodes

Optrode

6.1115.000

#### Reagents

- Sulfuric acid, puriss p.a., 96%
- Sodium hydroxide, puriss p.a., NaOH
- Boric acid, puriss p.a., H<sub>3</sub>BO<sub>3</sub>
- Hydrochloric acid, c(HCl) = 0.1 mol/L
- Sher indicator
- Catalyst (Kjeldahl tablets, Hg and Se free)

#### Solutions

Titrant	c(HCl) = 0.1 mol/L If possible this solution should be bought from a supplier.
c(H <sub>3</sub> BO <sub>3</sub> ) = 0.1 mol/L	200 g boric acid is weighed into a 5 L volumetric flask and dissolved in dist. water. The solution is then filled up to the mark with dist. water.
w(NaOH) = 40 %	2 kg NaOH is slowly dissolved in approx. 5 L dist. water.

#### Sample preparation

#### Digestion

In a digestion flask, an appropriate amount of sample containing no more than 25 mg N is mixed with 10–20 mL conc.  $H_2SO_4$  and two Kjeldahl tablets. The digestion flask is tilted back and forth to make sure that the sample is completely moistened with  $H_2SO_4$ . Then it is heated up, until a distinct reaction occurs and continued boiling slightly until the brown color and all carbon particles have disappeared. The solution should now appear clear and greenish. Upon completion of the digestion, the mixture is allowed to cool down.

### **Ω** Metrohm

#### Distillation

The Kjeldahl flask containing the digested sample is placed into the Kjeldahl distillation apparatus and approx. 50 mL water and as much w(NaOH) = 40% as needed are added to get a blue to brownish solution. The formed ammonia is then distilled off by steam distillation and retained in the form of ammonium in a sample beaker containing 50 mL of w(H<sub>3</sub>BO<sub>3</sub>) = 2%.

#### Analysis

#### Titer

100–150 mg TRIS is weighed into a titration beaker and dissolved in approx. 70 mL dist. water. Five drops Sher indicator are added and the solution is titrated to until after the equivalence point.

#### Blank

For the blank determination, a digestion and distillation is performed the same way as described under sample preparation omitting the sample.

#### Sample

To the obtained solution, five drops of Sher indicator are added and the solution is titrated until after the first equivalence point with c(HCI) = 0.1 mol/L. Thereby, the solution turns from initially greenish over blue to orange.

#### Parameters

#### Titer

Mode	MET pH
Stirring rate	5
Signal drift	50 mV/min
Min. waiting time	0 s
Max. waiting time	26 s
Volume increment	0.1 mL
Stop volume	20 mL
EP criterion	30 mV
EP recognition	greatest

#### Blank/Sample in MET modus

Mode	MET pH
Stirring rate	5
Signal drift	50 mV/min
Min. waiting time	0 s
Max. waiting time	26 s
Volume increment	0.1 mL
Stop volume	20 mL
EP criterion	30 mV
EP recognition	greatest

#### Blank/Sample in DET modus

Mode	DET pH
Stirring rate	5
Signal drift	20 mV/min
Meas. point density	2
Min. increment	10 μL
Max. waiting time	38 s
Stop volume	20 mL
EP criterion	5
EP recognition	greatest

#### Calculation

#### Titer

$$f = \frac{m_{Std}}{V_{EP1} \times c_{HCI} \times M_{Std}}$$

f:	Titer of the selected titrant
m <sub>Std</sub> :	Mass of standard in mg
V <sub>EP1</sub> :	Titrant consumption until the first equivalence point in mL
CHCI:	Concentration of the selected titrant in mol/L; here $c(HCI) = 0.1 \text{ mol/L}$
M <sub>Std</sub> :	Molecular weight of the standard (TRIS); 121.17 g/mol



 $m_N = (V_{EP1} - Blank) \times c_{HCI} \times f \times M_N$ 

 $w_{\rm N} = \frac{m_{\rm N} \times 100}{m_{\rm S}}$ 

m <sub>N</sub> :	Mass of nitrogen in the sample in mg
V <sub>EP1</sub> :	Titrant consumption until the first equivalence point in mL
C <sub>HCI</sub> :	Concentration of the selected titrant in mol/L; here $c(HCI) = 0.1 \text{ mol/L}$
f:	Titer of the selected titrant
M <sub>N</sub> :	Molecular weight of nitrogen in g/mol; 14.007 g/mol
W <sub>N</sub> :	Mass fraction of Nitrogen in %
100:	Conversion factor
m <sub>s</sub> :	Sample weight in mg

#### Example determination

#### Titration in MET modus

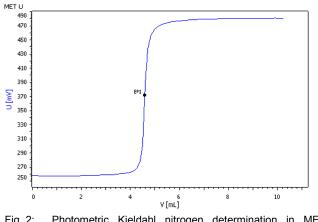
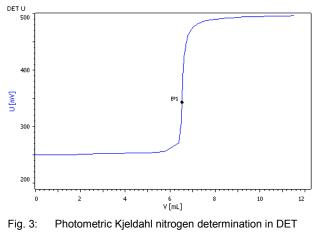


Fig. 2: Photometric Kjeldahl nitrogen determination in MET modus

#### Titration in DET modus

modus



## Method 3 – Coulometric determination

#### Instruments

- Titrator with BRC modus
- 20 mL Buret
- Kjeldahl digestion apparatus

#### Electrodes

Separate double Pt-sheet electrode	6.0309.100
Generator electrode with diaphragm	6.0344.100

#### Reagents

- Sulfuric acid, puriss p.a., 96%
- Potassium bromide, KBr, p.a.
- Sodium tetraborate decahydrate (Borax), p.a.
- Hydrochloric acid, HCl, conc, >=37 %

#### Solutions

Electrolyte	100 g KBr and 60 g borax are dissolved in approx. 700 mL dist. water and the pH is adjusted to 8.6 with conc. HCI
w(NaOH) = 40 %	400 g NaOH is slowly dissolved in approx. 1 L dist. water.

#### Sample preparation

In a digestion flask, an appropriate amount of sample containing approx. 250 mg N is mixed with 30 - 40 mL conc.  $H_2SO_4$  and two Kjeldahl tablets. The digestion flask is tilted back and forth to make sure that the sample is completely moistened with  $H_2SO_4$ . Then it is heat up, until a distinct reaction occurs and continued boiling slightly until the brown color and all carbon particles have disappeared. The solution should now appear clear and greenish. Upon completion of the digestion, the mixture is allowed to cool down.

Approx. 6 g of the digested sample is weight into a 50 mL beaker and 10 g ice is added. As the pH is adjusted to pH 7 with w(NaOH) = 40%, as much dist. water as needed is added to the sample solution to dip in the electrode in the sample solution. After adjusting the pH to pH 7,  $Cu(OH)_2$  precipitates, which is removed by filtration with a syringe filter 0.45 µm. The solution is diluted with dist. water to approx. 60 g. The weight of the digestion flask, of the

### **Metrohm**

digested sample, of the used aliquot as well as of the end weight is noted accurately as they are used for the calculation of the sample concentration in g/g.

#### Analysis

100 mL of the electrolyte is placed into the anodic compartment (coulometric cell) and 5 mL into the cathode compartment. The coulometer is started and conditioned. After conditioning 0.2 - 5 g of the sample solution is added. The sample is titrated by using the BRC mode and the separated double Pt-sheet electrode for indication.

#### **Parameters**

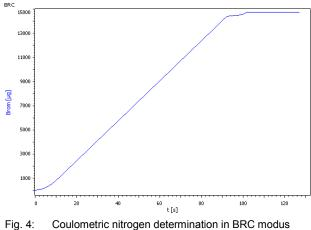
Mode	BRC
Stirring rate	6
Dynamics	320 mV
Max. rate	10'000 µg/g
Min rate	100 μg/g
Stop criterion	Drift
Stop drift	50 μg/min
Conditioning	On
Start drift	50 µg/min
Drift correction	Off
Stop time	Off

#### Calculation

 $m_{N} = \frac{m_{gen. Br_{2}} \times 2 \times M_{N}}{M_{Br_{2}} \times 3 \times 1000}$ 

m <sub>N</sub> :	Mass of nitrogen in the sample in mg
m <sub>gen. Br2</sub> :	Generated bromine in µg
2:	Stoichiometric factor
M <sub>N</sub> :	Molecular weight of nitrogen in g/mol; 14.007 g/mol
M <sub>Br2</sub> :	Molecular weight of bromine in g/mol/;
	159.808 g/mol
3:	Stoichiometric factor
1000:	Conversion of µg to mg

#### **Example determination**



#### Comments

- All weights have to be documented properly as ٠ otherwise the sample concentration cannot be calculated.
- The parameter dynamics have to be adjusted in each ٠ case individually as the voltage ranges are different for different electrodes.
- The pH of the sample is adjusted to pH 7 because . otherwise the pH value of the electrolyte will drop too fast.
- The digestion with a higher amount of sample takes about half an hour longer as for lower amounts of samples.

#### References

- Coulometric Titration of Ammonia with Hypobromite, Anal. Chem., 1956, Vol. 28, No. 4
- Direct Coulometric Titrations with Hypobromite Ion, • Anal Chem., 1963, Vol. 35, No. 13
- Rapid Coulometric Method for the Kjeldahl Determination of Nitrogen, Talanta, 1974, Vol. 21

#### Author

**Competence Center Titration** Metrohm International Headquarters